PAN: 301862859

DreamWork Solution



"Guidelines for Operating Seed Balance Management System"

Seed Balance Management System is developed for Seed Quality Control Centre (SQCC) in order to manage the seed demanded and seed supplied from various institutions and related organizations.

This software has holistic approach to gather the seed demanded from different consumers and seed supplied from different stakeholders and finally help in preparation of National Balance Sheet.

This software has been developed in Drupal 7 CMS Framework with user based roles and permissions. The different users are

- a) Consumer who can register and order the seed required.
- b) Supplier who can get user id and password in order to supply the different seed class.
- c) SQCC Manager who can monitor both consumer and supplier and manage the seed balance.

The software has been developed under the domain name www.balancesheet.seednepal.com . The outlook of the software is



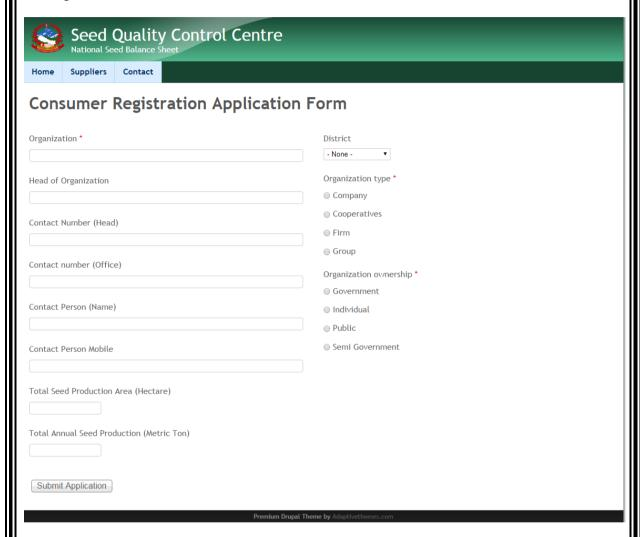
From this site, suppliers list can be obtained and contact us for detail information.

Guideline for Consumer

If you are consumer and willing to demand the seed required for you or your company /

organization / farmer's group. You can simply click the consumer registration.

The registration form is as below:

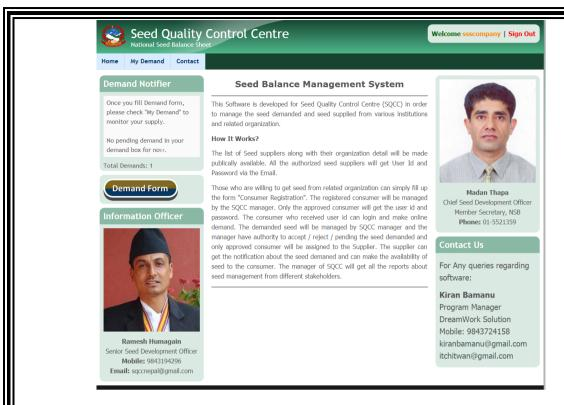


Once you get the registration. SQCC Manager will go thoroughly to your application and will provide you user id and password after the verification.

With the user id and password, you can login.

Here is the example of ssscompany who is login as consumer.

After login, you can make your order and manage your seed demanded.



Here, Demand Notifier is used to make you aware about the number of demand you have created. You can simply click Demand Form in order to make demand.



After order, you can view the demand list by clicking "My Demand".



The on your demand, SQCC Manager will work out and will assign you the supplier from where you can get the demanded seed. Here Maize seed has been assigned to Lumbini seed and you can contact the company. Paddy seed has not been assigned yet, SQCC will assign the seed later.

Guidelines for Suppliers

For suppliers who supplied different classes of seed, you can check the list in suppliers. If you are listed in the supplier, you can simply get the user id my email or phone call mentioned in the contact.

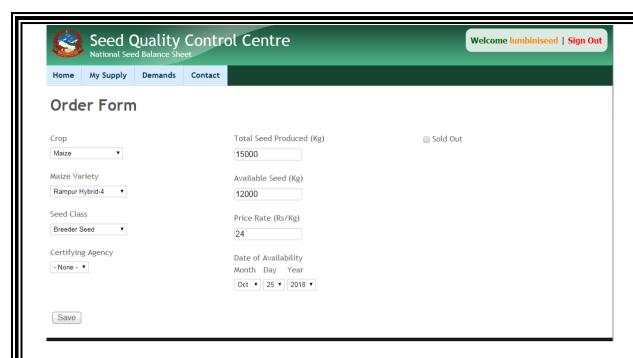
If you are not listed in the supplier, you can fill up the form or provide or basic information and get user id and password.

After login, you will view the software as below.

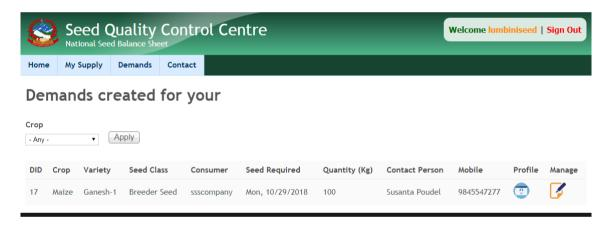


You can entered your supply of seed by clicking the supply form.

The form is as below:



Once SQCC Manager assigned you the seed demanded from consumer, you can have the list of seed demands by clicking the demands.



You can view the profile of consumer by clicking the profile. And when you are sure to sale, you can click manage and entered the sold amount.

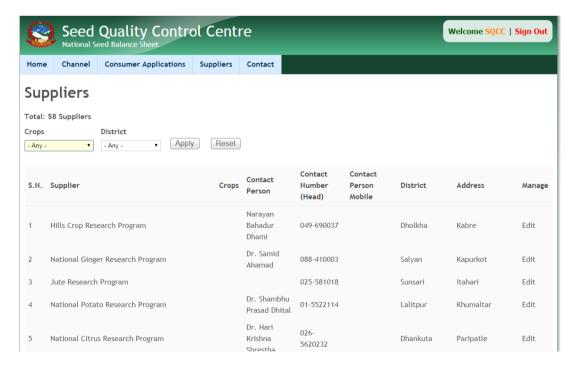
You can click the "My Supply" for generating report of the total seed supplied from your side.

Guidelines for SQCC Manager

SQCC Manager will get the user id and password for managing the seed demanded and seed supplied.



The Manager has authority to view all the suppliers and can edit their data. The manager can provide the user id and password to the concerned suppliers.



All those applications filled up by consumers will be listed as consumer applications.

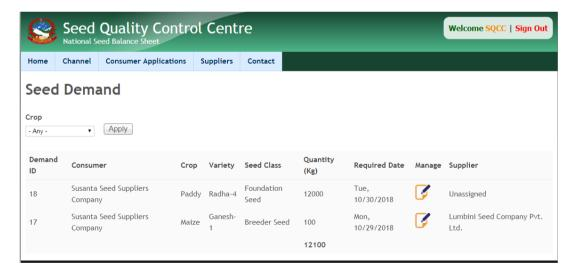
SQCC Manager have authority to approved, reject or Pending the applications.

Only Approved consumers will get user id and password.



The authorized and approved consumers will order the seed required and the suppliers will make supply data.

Those data will be aggregated in "Channel". And Seed demanded, seed supplied and seed sold data will be generated in tabular form as below:



On Seed demand list, SQCC can assigned the supplier. Once SQCC assign the supplier, the supplier login will get the name of consumer to whom they need to sell the seed in one hand and in the other hand, consumer who demanded seed will get the name of supplier from where they can get the required seed.

